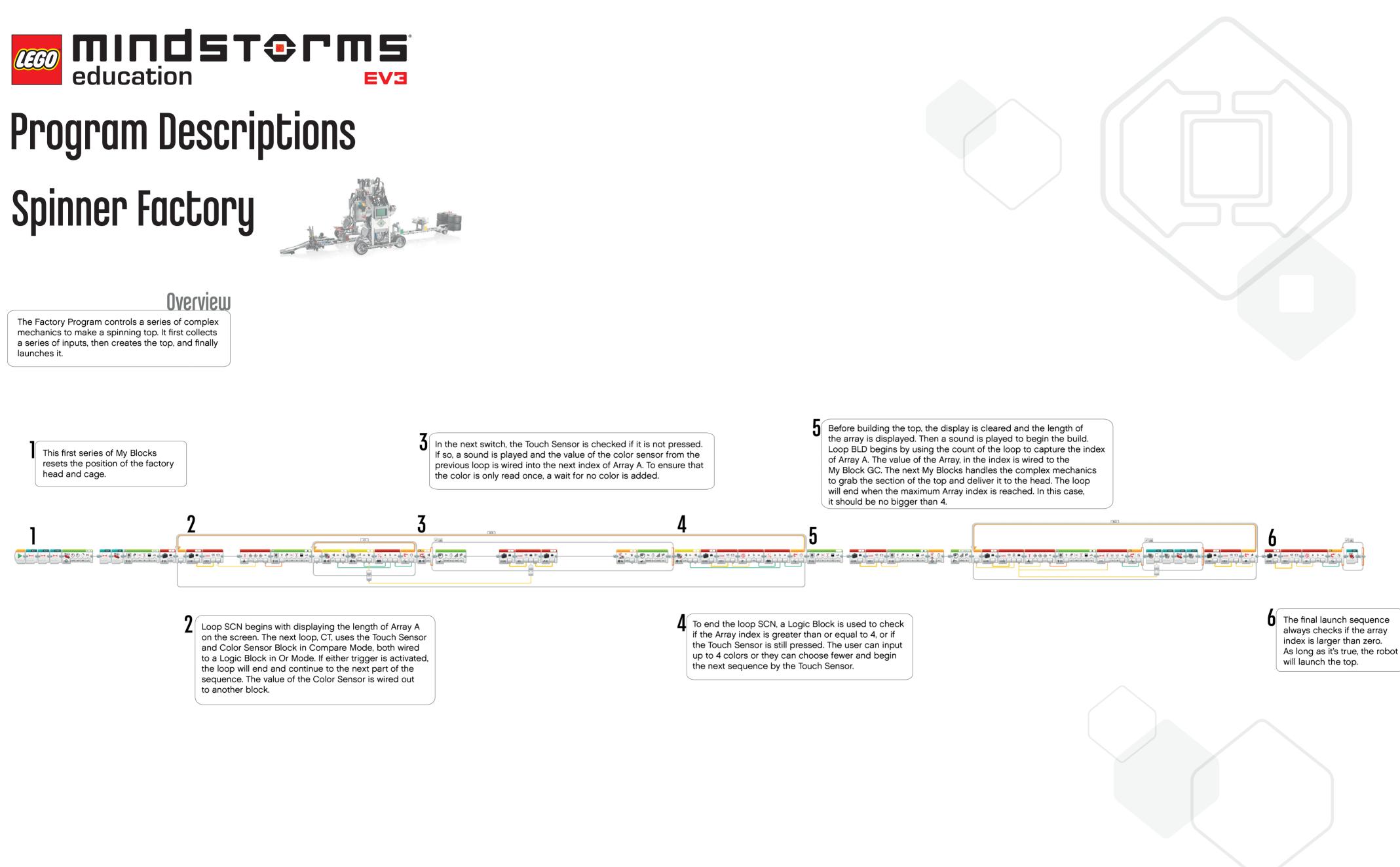


Spinner Factory





www.LEGOeducation.com





RLC

RWR

Program Descriptions

Spinner Factory

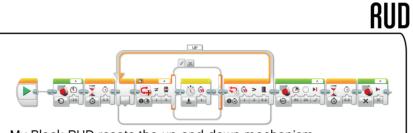
My Block RWR resets the wrist of the

ensure proper position.

My Block RLC resets the launcher mechanism.

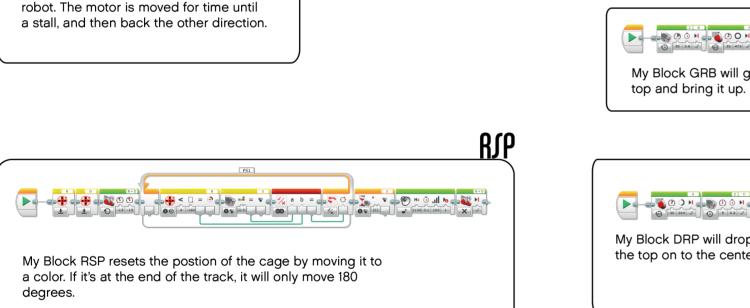
There is a Touch Sensor as a mechanical limit to

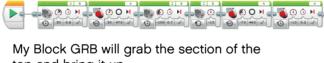




My Block RUD resets the up and down mechanism. The mechanism is moved up for .3 seconds, then loop UP begins. The switch checks to see if the motor current is reading anything other than zero. If it is, and the motor is still moving, the timer will reset. If it is no longer moving for 2 seconds, the loop ends. Lastly, the motor is moved back 20 degrees, and brake released at its starting position.

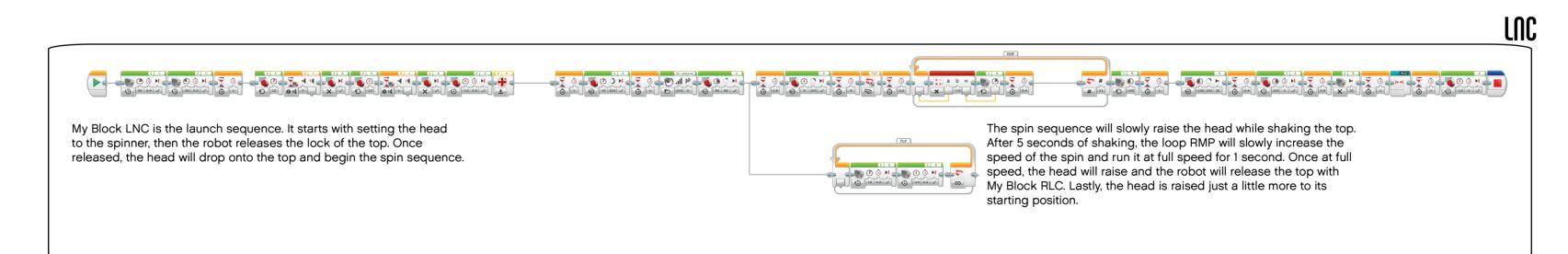
GRB





DRP

My Block DRP will drop the section of the top on to the centerpiece.



www.LEGOeducation.com

LEGO, and the LEGO logo, are trademarks of the LEGO Group. ©2016 The LEGO Group. Colours of and decorative designs on elements may vary.



